CS688: Web-Scale Image Search Classical Keypoint Localization

Sung-Eui Yoon (윤성의)

Course URL: http://sgvr.kaist.ac.kr/~sungeui/IR



Class Objective (Ch. 2 of My Draft)

- Get to know related conferences
- Understand locally invariant features
 - Key point localization
 - Harris detector
- At Last class:
 - Student activities including paper presentations and mid- and final-term project presentations
 - Grading policy



Homework for Every Class

- Go over the next lecture slides
- Come up with one question on what we have discussed today
 - 1 for typical questions (that were answered in the class)
 - 2 for questions with thoughts or that surprised me
- Write questions 3 times before the mid-term
 - Multiple questions in one time will be counted as one time
- Common questions are addressed at my draft
 - Some of questions will be discussed in the class
- If you want to know the answer of your question, ask me or TA on person



Homework for Every Class

Go over recent papers on image search

- High quality papers: Papers published at the top-tier conf.; e.g., CVPR, ICCV, ECCV, ACM ICMR, NeuroIPS, ICML, MM, SIGGRAPH
- Recent publication: papers published since 2016
- Find and browse two papers, and submit two summaries before every beginning of the Tue. Class
- Online submission is possible
- Think about possible team members
- Too late if you think them later..



Content-Based Image Retrieval (CBIR)

 Identify similar images given a userspecified image or other types of inputs



Input

Output KAISI

Key Components of Image Search

- Image representations
- Indexing algorithms
- Matching methods
- Classification, Localization, etc.
 - Can improve image search or improve these techniques utilizing image search



Image Representations

• SIFT, GIST, CNN, etc.

Invariant to different transformations



Image Retrieval

At pre-processing, build a database for efficient retrieval at runtime







Image Retrieval

At pre-processing, build a database for efficient retrieval at runtime



Index schemes: vocabulary trees, hashing, and inverted files



Image Retrieval: Runtime Procedure

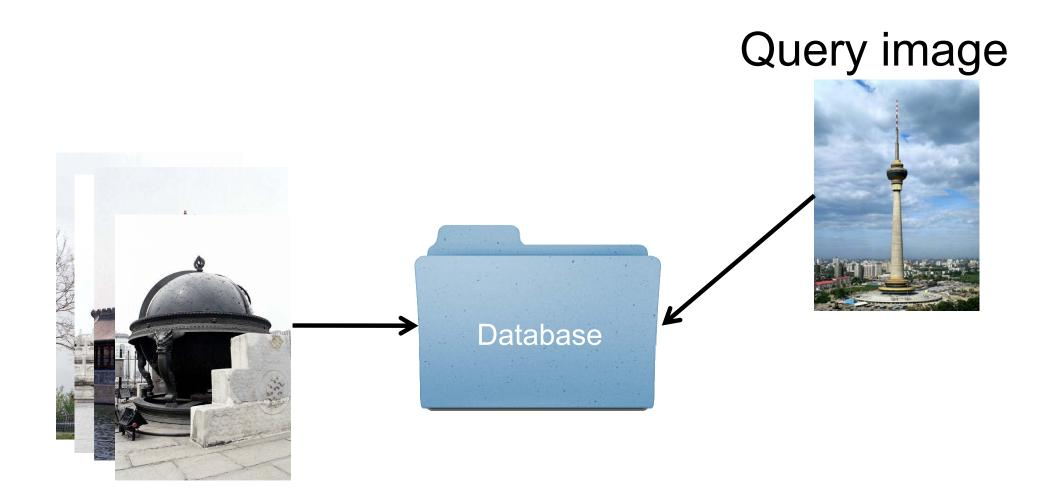
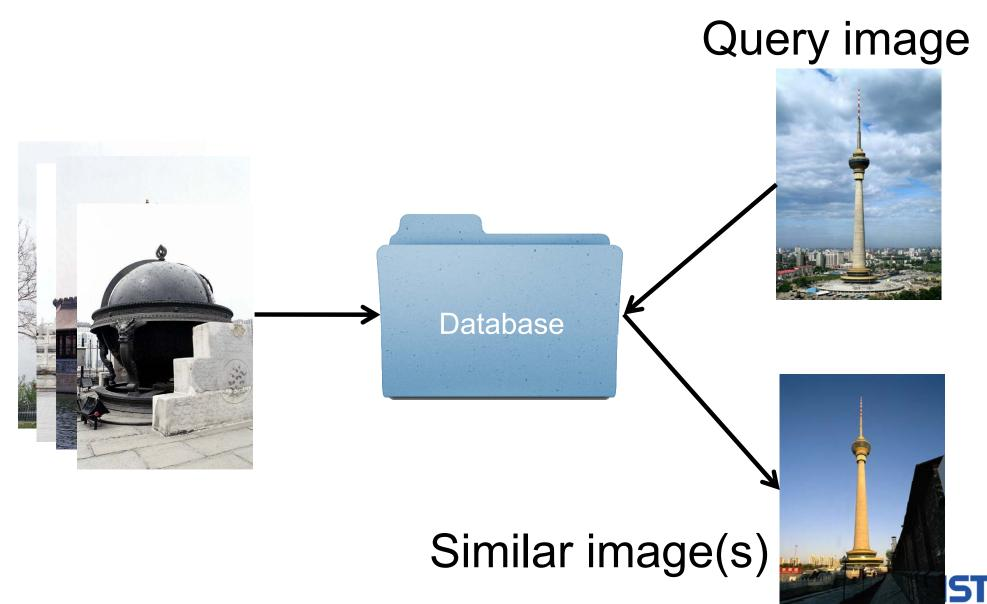




Image Retrieval: Runtime Procedure



Post-Processing



Motivation for Image Descriptors

 RGB images are not robust for various changes (e.g., geometric and photometric transformations)

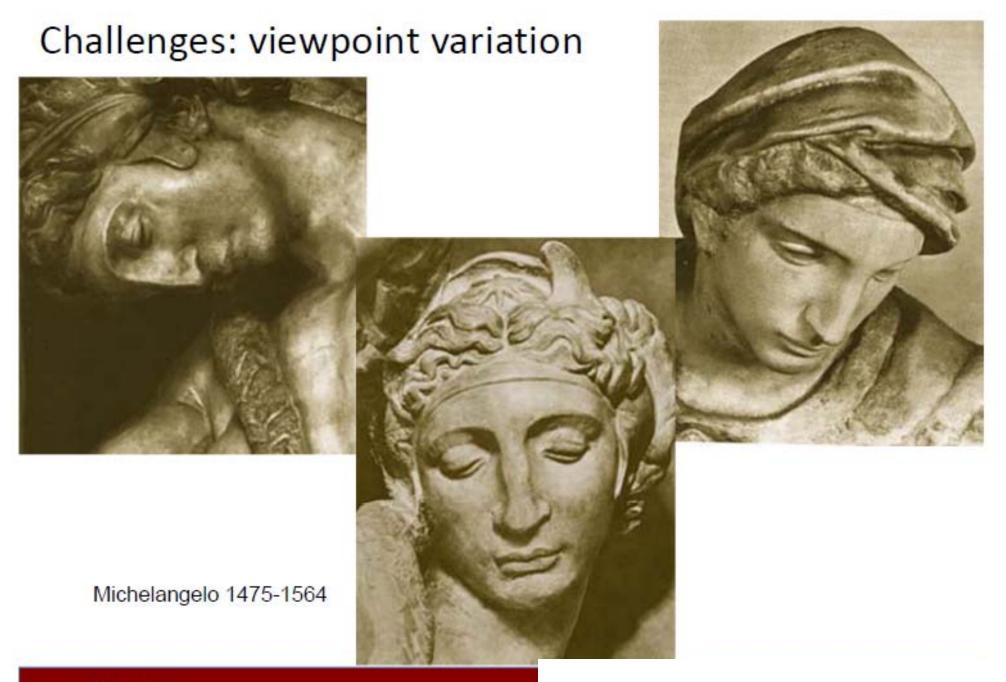


13



- Image descriptors are classified into:
 - Global feature encoding the overall context
 - Local features encoding different parts of objects
- Global and local features are useful, but we focus on local features for now
- More robust to various changes





Challenges: illumination




image credit J. Koenderink

Challenges: scale




Challenges: deformation






Challenges: occlusion




Magritte, 1957

Challenges: background clutter




Kilmeny Niland. 1995

Challenges: intra-class variation





by Diva Sian



by swashford

Slide credit: Steve Seitz

Harder Case




by <u>Diva Sian</u>

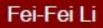
by scgbt




Slide credit: Darya Frolova, Denis Simakov



- Procedure:
 - Detect feature points in both images





- Procedure:
 - Detect feature points in both images
 - Find corresponding pairs

Slide credit: Darya Frolova, Denis Simakov



- Procedure:
 - Detect feature points in both images
 - Find corresponding pairs
 - Use these pairs to align the images

Common Requirements


- Problem 1:
 - Detect the same point independently in both images



Common Requirements

- Problem 1:
 - Detect the same point *independently* in both images
- Problem 2:

- For each point correctly recognize the corresponding one





Two Different Directions

Classical approaches

 Manually designed in image processing and computer vision fields

• Deep learning approaches

 Learned approaches, but are inspired by many prior (manually crafted) approaches

In this class

• We first talk about the classical approaches, followed by deep learning approaches



Many Existing Detectors Available

- Hessian & Harris
- Laplacian, DoG
- Harris-/Hessian-Laplace
- Harris-/Hessian-Affine
- EBR and IBR

[Beaudet '78], [Harris '88]

[Lindeberg '98], [Lowe '99]

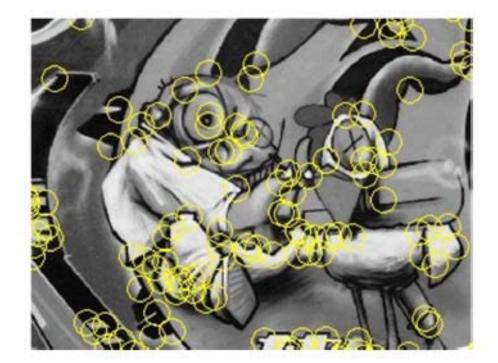
[Mikolajczyk & Schmid '01]

[Mikolajczyk & Schmid '04]

[Tuytelaars & Van Gool '04]

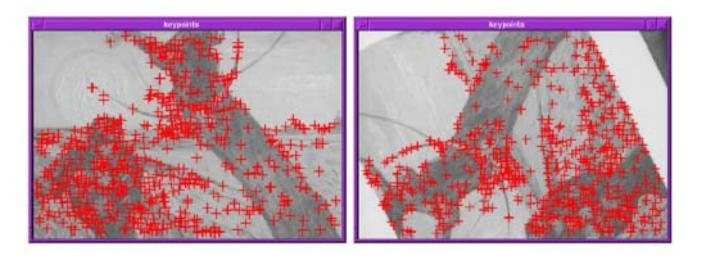
- MSER [Matas '02]
- Salient Regions [Kadir & Brady '01]
- Others...
- Those detectors have become a basic building block for many recent applications in Computer Vision.

Keypoint Localization



- Goals:
 - Repeatable detection
 - Precise localization
 - Interesting content
 - ⇒ Look for two-dimensional signal changes

Finding Corners




- Key property:
 - In the region around a corner, image gradient has two or more dominant directions
- Corners are repeatable and distinctive

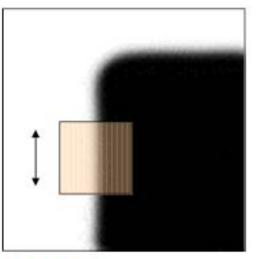
C.Harris and M.Stephens. <u>"A Combined Corner and Edge Detector."</u> Proceedings of the 4th Alvey Vision Conference, 1988.

Corners as Distinctive Interest Points

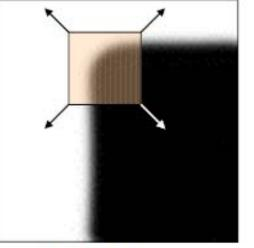
- Design criteria
 - We should easily recognize the point by looking through a small window (*locality*)
 - Shifting the window in any direction should give a large change in intensity (good localization)



"flat" region: no change in all directions



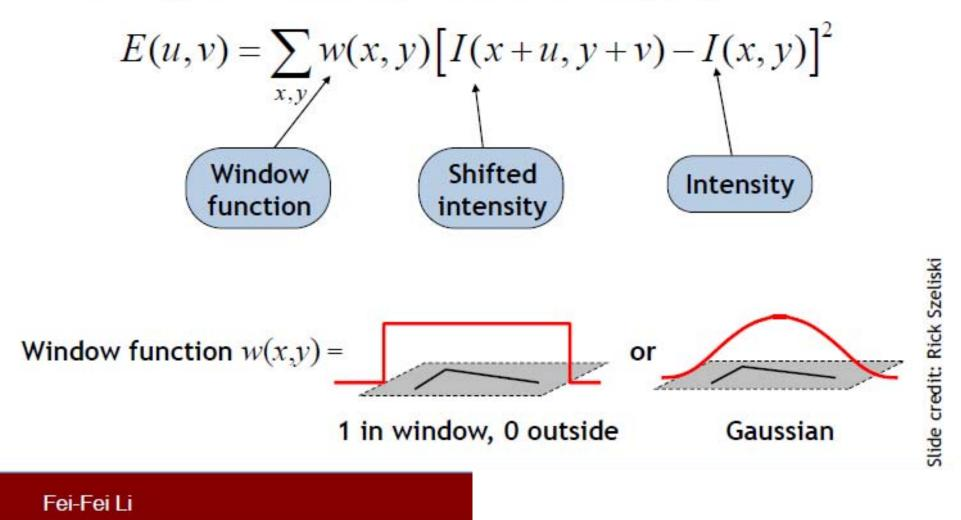
"edge": no change along the edge direction



"corner": significant change in all directions

Harris Detector Formulation

Change of intensity for the shift [u,v]:




Main Intuition of Harris Detector

Approximated into the following:

• In the case of axis-aligned corner:

 $E(u,v) \approx \begin{bmatrix} u & v \end{bmatrix} M \begin{vmatrix} u \\ v \end{bmatrix}$



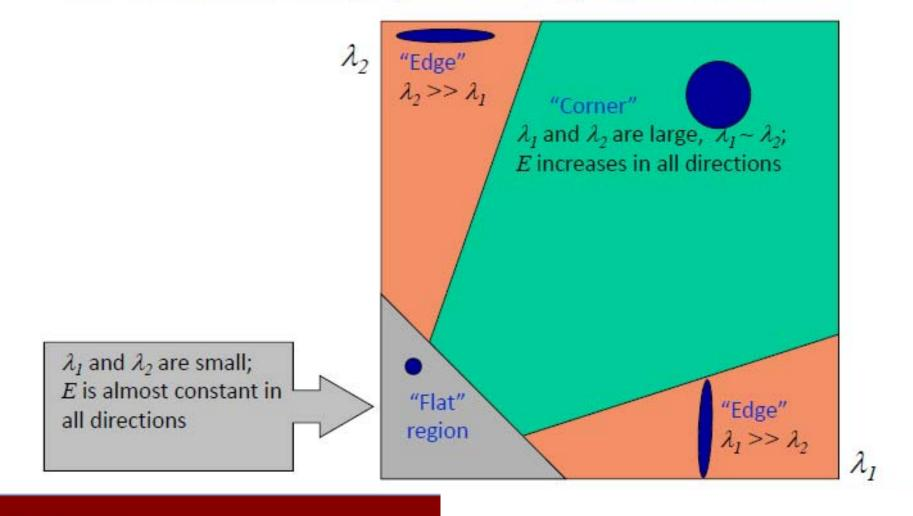
$$M = \sum_{(x,y)\in P} \begin{bmatrix} I_x^2 & I_x I_y \\ I_x I_y & I_y^2 \end{bmatrix} = \begin{bmatrix} \lambda_1 & 0 \\ 0 & \lambda_2 \end{bmatrix}$$

- λ corresponds gradient directions
- When both $\lambda_1 \& \lambda_2$ are non-zero, it is corner!
- Can be extended to rotated corners



Interpreting the Eigenvalues

• Classification of image points using eigenvalues of M:



Fei-Fei Li

Slide credit: Kristen Grauman

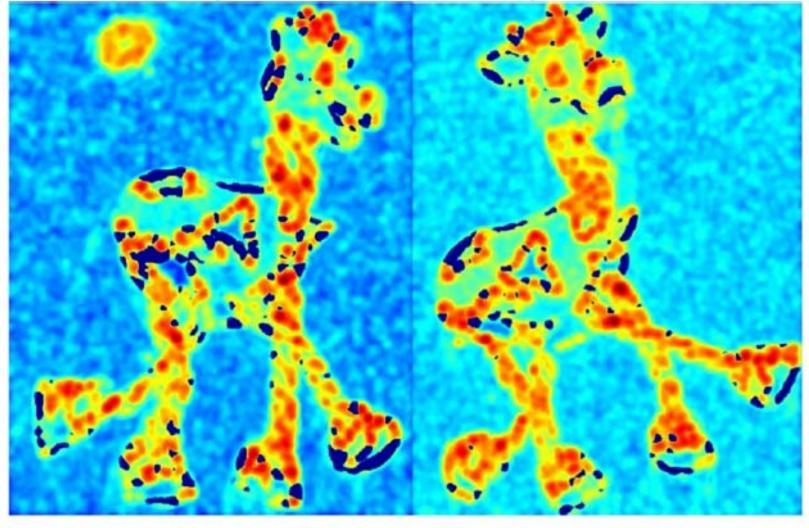
Harris Detector: Workflow



Slide adapted from Darya Frolova, Denis Simakov


Harris Detector: Workflow

- computer corner responses R



Harris Detector: Workflow

- Take only the local maxima of R, where R>threshold



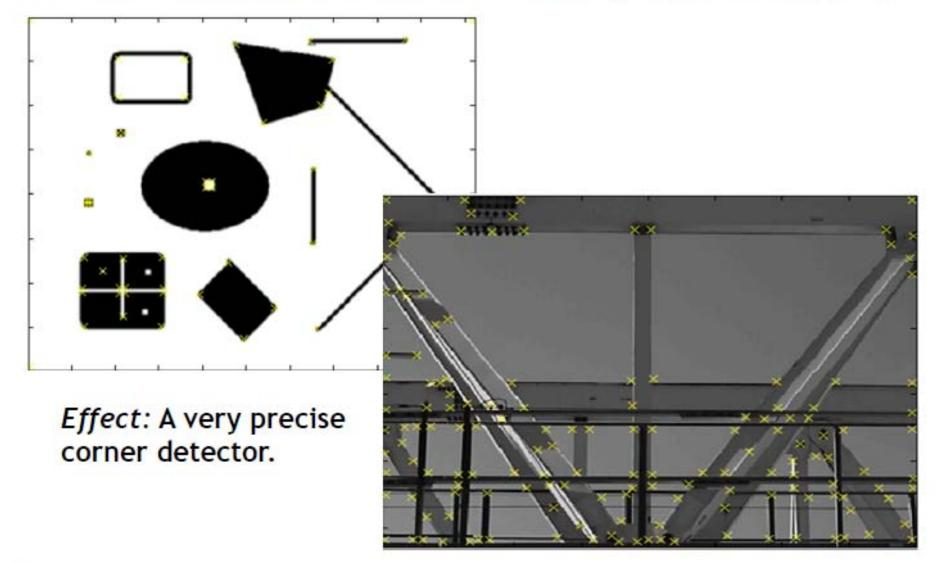
Slide adapted from Darya Frolova, Denis Simakov

Harris Detector: Workflow - Resulting Harris points



Slide adapted from Darya Frolova, Denis Simakov


Harris Detector – Responses [Harris88]



Slide credit: Krystian Mikolajczyk

Harris Detector – Responses [Harris88]

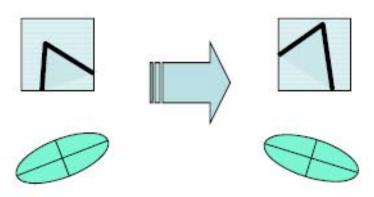




Results are well suited for finding stereo correspondences

Harris Detector: Properties

Rotation invariance?

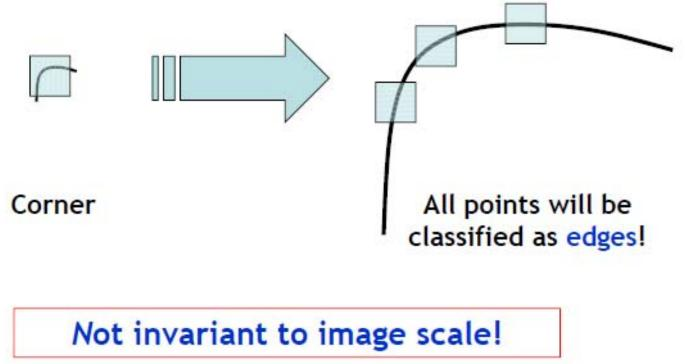


Ellipse rotates but its shape (i.e. eigenvalues) remains the same

Corner response R is invariant to image rotation

Harris Detector: Properties

- Rotation invariance
- Scale invariance?



Class Objective were:

- Knew related conferences to our course theme
- Understand locally invariant features
 - Key point localization
 - Harris detector: manually designed detector → automatically learned detector using deep learning



Next Time..

Scale invariant region selection



Homework for Every Class

- Go over the next lecture slides
- Come up with one question on what we have discussed today
 - <u>https://forms.gle/7vqvJFAcBsebaQs68</u>
- Go over recent papers on image search, and submit their summary
 - Just one or two (Korean or English) paragraphs are okay
 - Do not copy the abstract of the paper
 - <u>https://forms.gle/yq19VqqLXwW7TyvZ9</u>

